© Gema Switzerla

Part detection systems: quality and savings

Automatic guns positioning, triggering and guns setting improve finishing quality and reduce powder wasted in the recovery system.

	Technical	Degree of automation			
	solution	Guns triggering	Guns settings	Guns stroke adjustment	Guns in-out positioning
Gap detection	Photo-cell or light barrier	Automatic	Manual	Manual	Manual
Part height detection	Light barrier	Automatic	Manual	Automatic ¹⁾	Manual
Part height + width detection	Light barriers	Automatic	Manual	Automatic ¹⁾	Automatic
Part recognition, used in combination with one of the above detection methods	Code plates / Object numbers	Automatic	Automatic	Automatic ¹⁾	Automatic

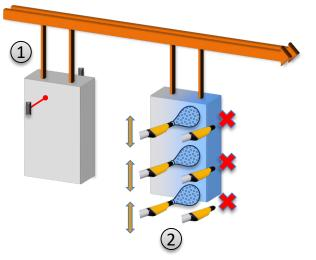
Reduced overspray

Powder savings

Stable, improved coating quality

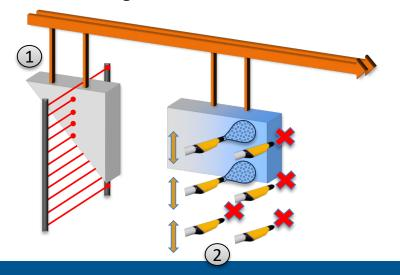
Gap detection, no object – no spray

- The presence of each object is detected at booth entrance (1) and tracked with the help of an encoder mounted on the conveyor
- **Guns triggering**: powder output is on when the object is in front of the gun and is off when no object is in front of the gun (2)



Part height detection – no object no spray

- The presence and height of each object are detected at booth entrance (1) and tracked with the help of an encoder mounted on the conveyor
- **Guns triggering (2)**: powder output is on when the object is in front of the gun and is off when no object is in front of the gun



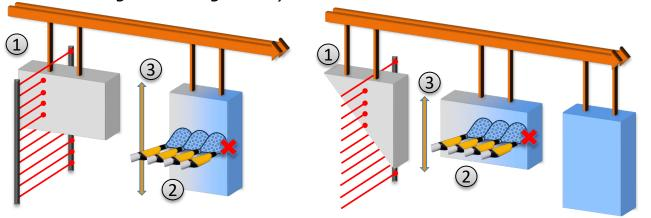
Part presence and height detection

Reduced overspray and powder waste

Improved application quality

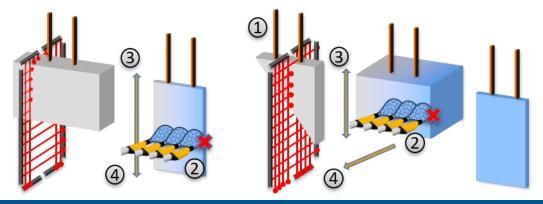
Part height detection with stroke control

- The presence and height of each object are detected at booth entrance (1) and tracked with the help of an encoder mounted on the conveyor
- **Guns triggering (2)**: powder output is on when the object is in front of the gun and is off when no object is in front of the gun
- **Stroke adjustment (3)**: guns stroke is automatically adjusted depending on object height (only with horizontal guns arrangement)



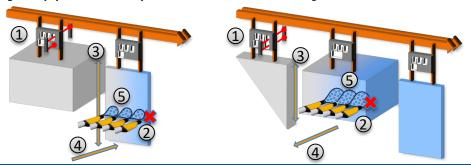
Height / width detection

- The presence, height and width of each object are detected at booth entrance (1) and tracked with the help of an encoder mounted on the conveyor
- Guns triggering (2): powder output is on only in front of the object
- Stroke adjustment (3): guns stroke is adjusted to the object's height
- Guns positioning (4): guns object distance is adjusted based on object width



Part recognition, how does it work?

- The object presence and type is identified at booth entrance (1) (by code plates or by a 3rd party PLC) and tracked with the help of an encoder mounted on the conveyor.
- Guns triggering (2): powder output is on only in front of the object
- Stroke adjustment (3): guns stroke is adjusted depending on object height
- **Guns positioning (4)**: guns object distance is adjusted based on object width
- **Guns setting (5)**: application parameters are adjusted for each object type



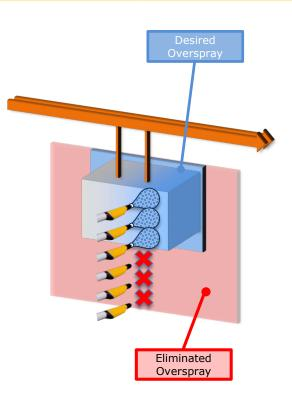
Part presence and dimensions detection

Reduced overspray, reduced waste

Application adjustment, best quality

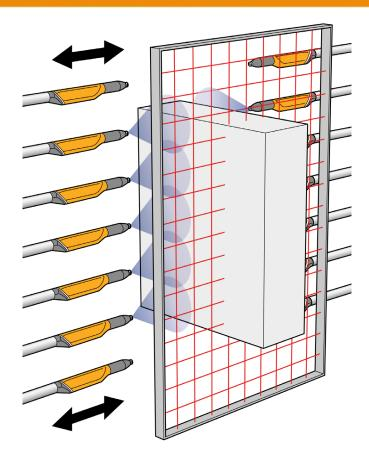
Reduced overspray

- Gema part detection systems ensure that the guns spray powder only on the object.
- Guns are turned off when there is no object in front of them.
- Guns stroke is adjusted so that guns spend most of their time in front of the object.
- Excessive overspray is eliminated
- → Reduced powder waste in the recovery system
- → Reduced deterioration of powder in the recovery system



Powder savings

- Gema part detection systems reduce powder overspray to a minimum.
- → Reduced powder waste in the recovery system
- Powder application settings can be optimized based on the object to coat
- → Optimized film thickness control
- → Reduction of excessive film thickness



Stable, improved coating quality

- Gema part detection systems reduce powder overspray to a minimum.
- → Reduced deterioration of powder in the recovery system
- Guns stroke, positioning and application settings can be optimized based on each individual object to coat
- Best coating quality for each individual object type
- Full automatic operation, no manual intervention required

